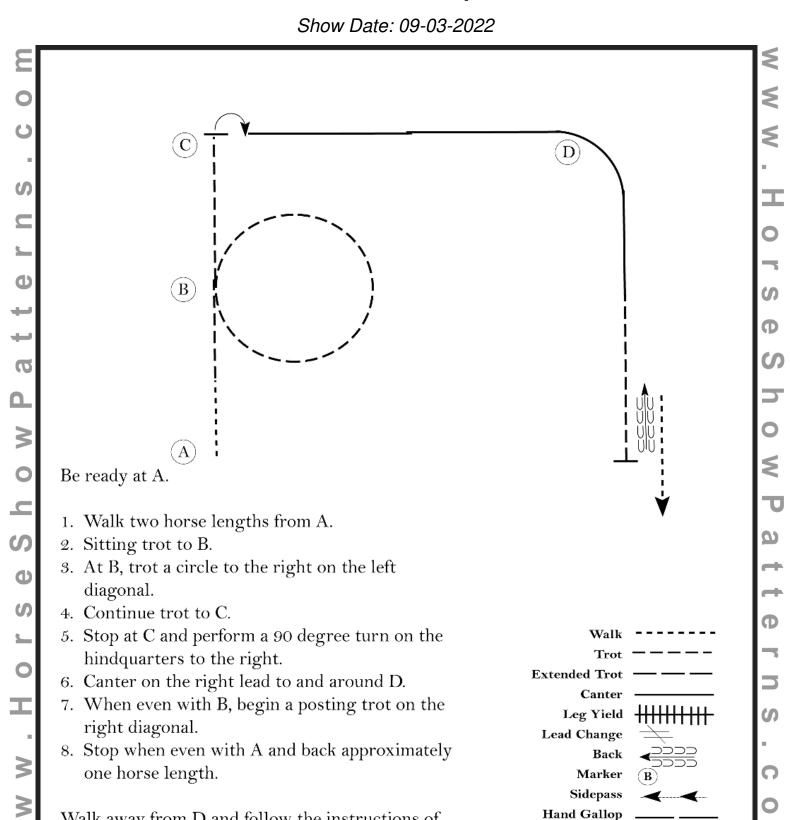
Mladez Hunt Seat Equitation



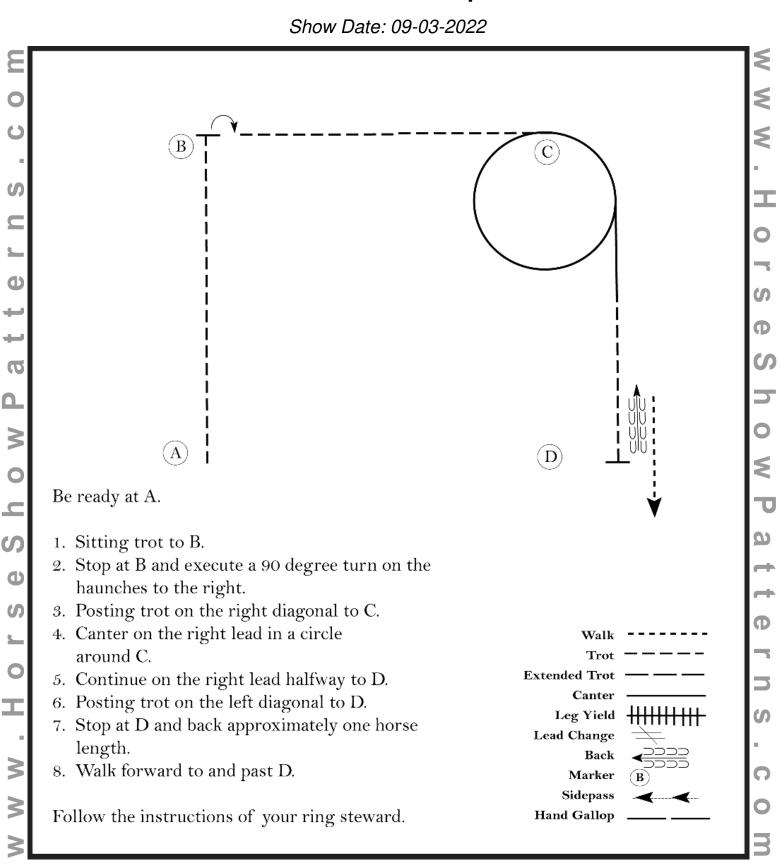
[HSE/1-44]

Pattern Provided by: Jitka Kynclova

Walk away from D and follow the instructions of

your ring steward.

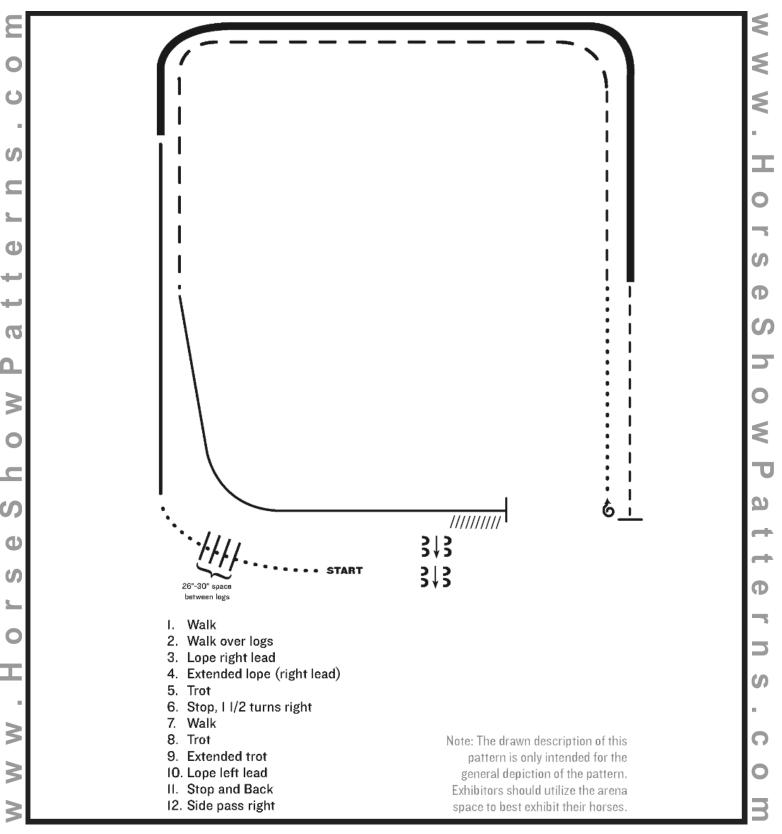
Otevrena Hunt Seat Equitation



[HSE/1-43]

Mladez Ranch Riding

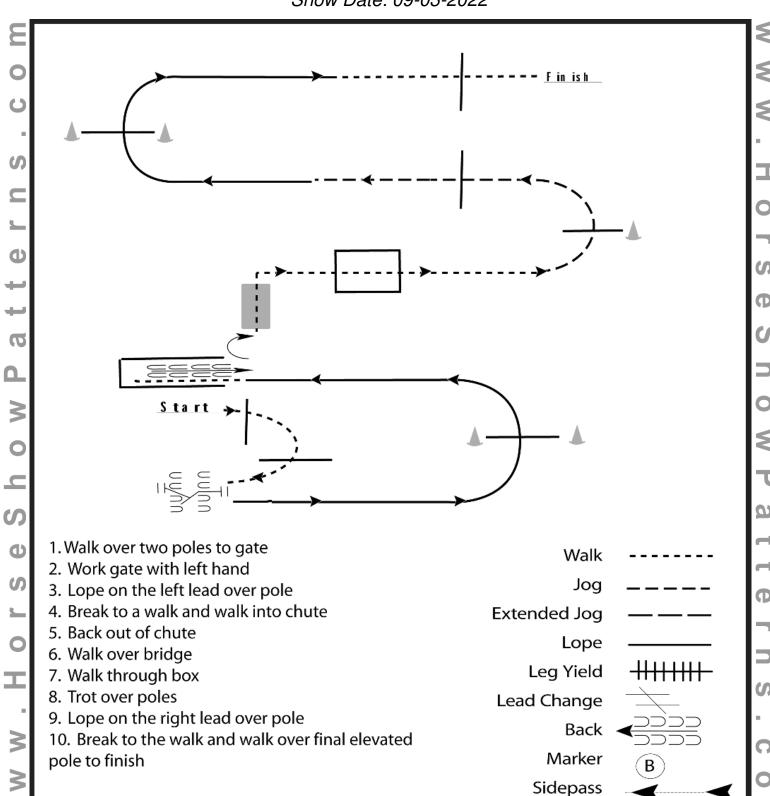
Show Date: 09-03-2022



[RR/AQHA-6]

Trail Mladez

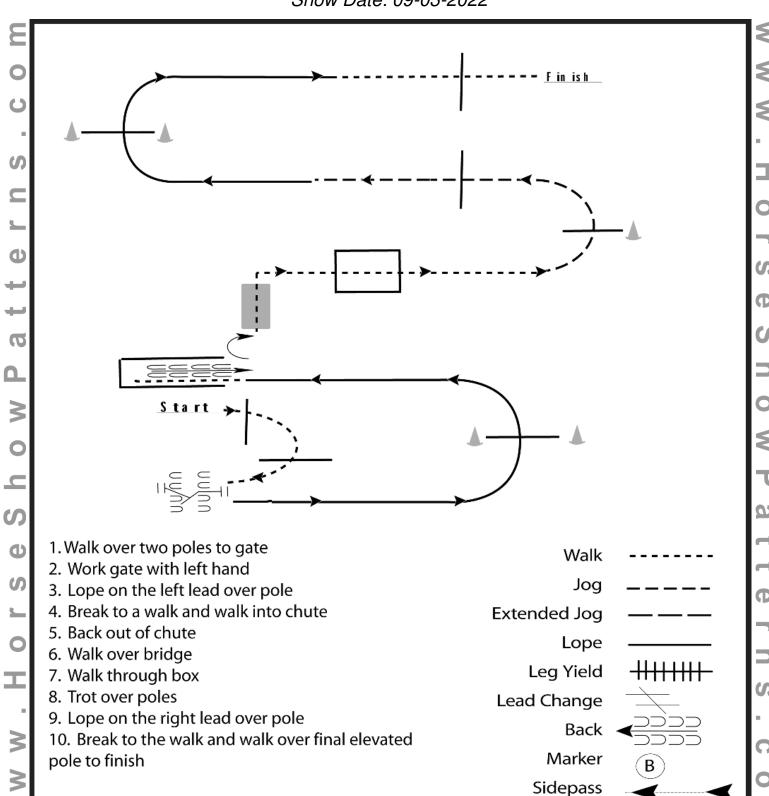
Show Date: 09-03-2022



[T/1-9]

Otevrena Trail Junior

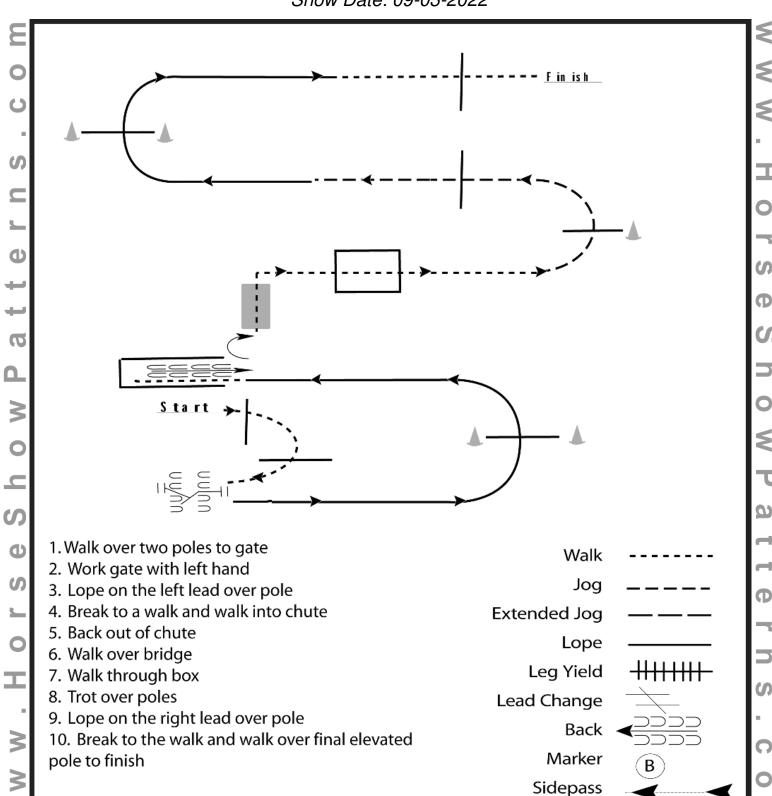
Show Date: 09-03-2022



[T/1-9]

Amater Trail

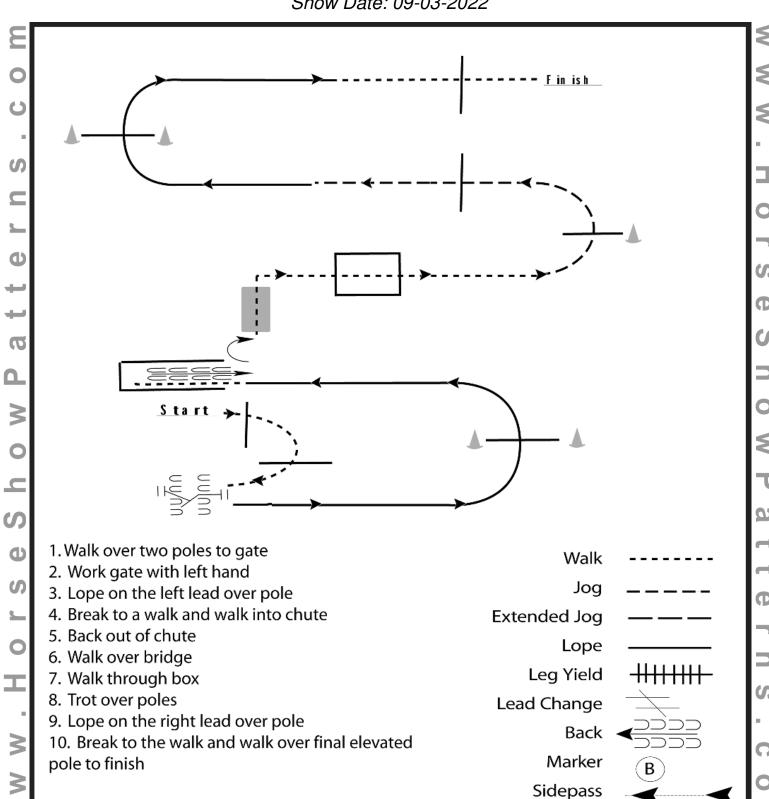
Show Date: 09-03-2022



[T/1-9]

Otevrena Trail Senior ((Prizvednute kavalety))

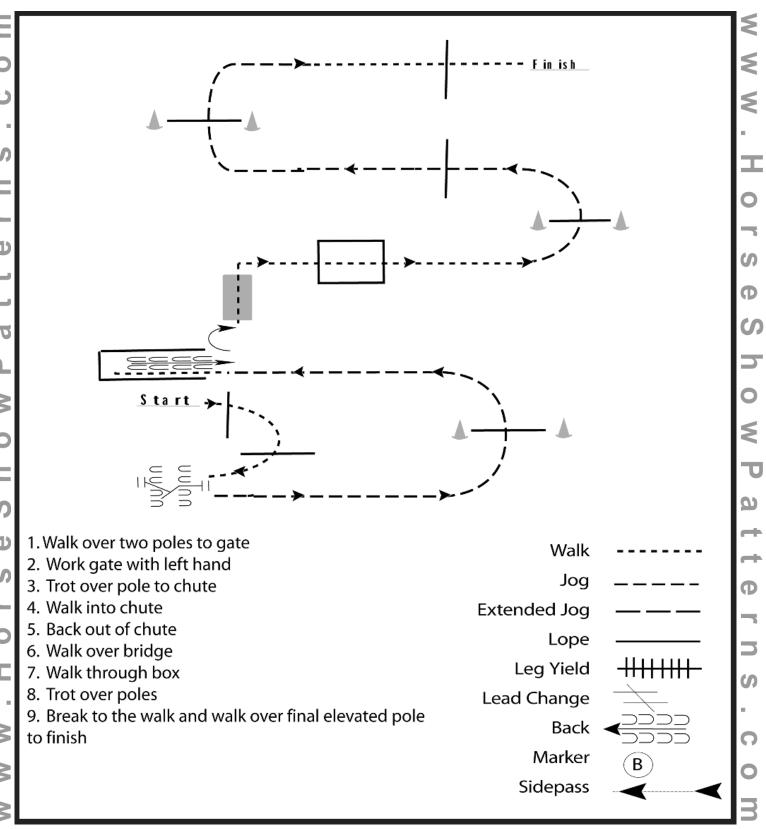
Show Date: 09-03-2022



[T/1-9]

Pidilidi trail (pouze krokem!)

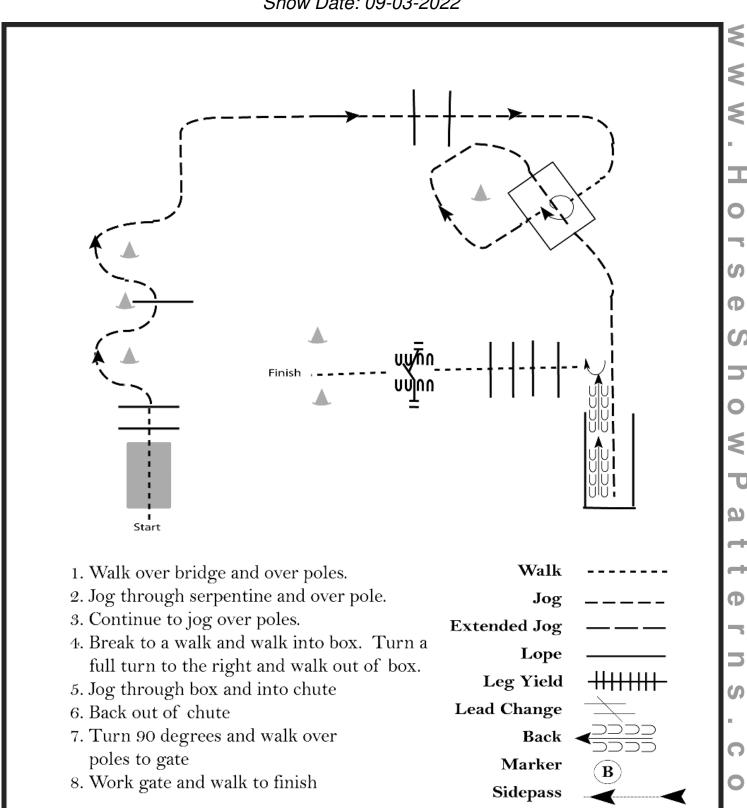
Show Date: 09-03-2022



[T/WT-9]

Amater Trail in Hand

Show Date: 09-03-2022

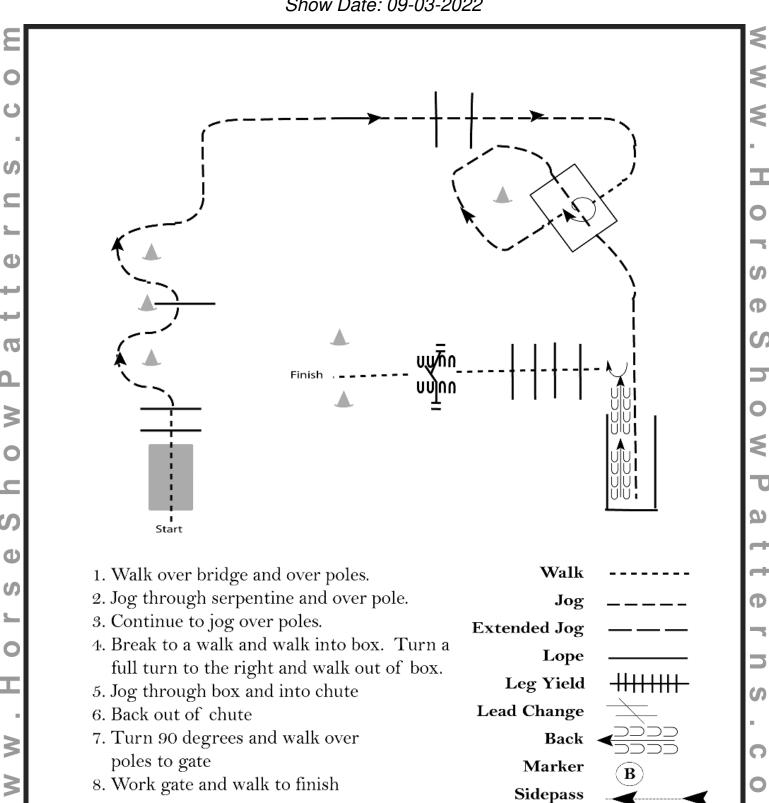


Ф

[T/1-6]

Otevrena In Hand Trail ((Prizvednute kavalety))

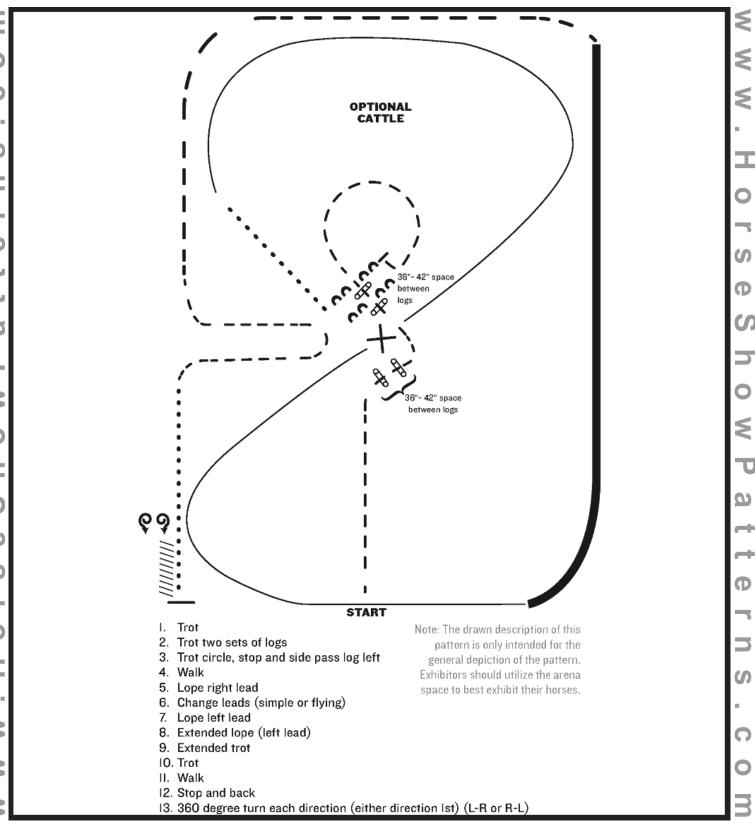
Show Date: 09-03-2022



[T/1-6]

Otevrena Ranch Riding

Show Date: 09-03-2022

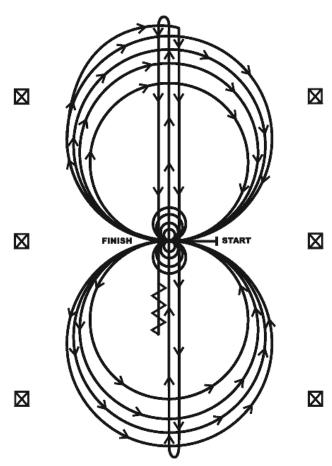


[RR/AQHA-9]

Mladez reining

Show Date: 09-03-2022

REINING PATTERN 4



Horses may walk or jog to the center of the arena. Horses must walk or stop prior to starting pattern. Beginning at the center of the arena facing the left wall or fence

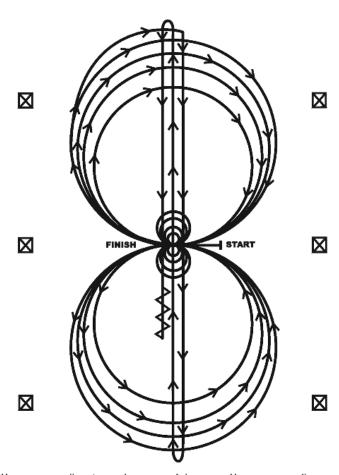
- Beginning on the right lead, complete three circles to the right: the first two large and fast; the third circle small and slow. Stop at the center of the arena. Hesitate.
- 2. Complete four spins to the right. Hesitate.
- Beginning on the left lead, complete three circles to the left: the first two circles large and fast; the third circle small and slow. Stop at the center of the arena. Hesitate.
- 4. Complete four spins to the left. Hesitate.
- 5. Beginning on the right lead, run a large fast circle to the right, change leads at the center of the arena, run a large fast circle to the left, and change leads at the center of the arena. (Figure 8)
- Continue around previous circle to the right. At the top of the circle, run
 down the middle to the far end of the arena past the end marker and do a
 right rollback—no hesitation.
- 7. Run up the middle to the opposite end of the arena past the end marker and do a left rollback—no hesitation.
- 8. Run past the center marker and do a sliding stop. Back up
- to the center of the arena or at least ten feet (three meters). Hesitate to demonstrate completion of the pattern.

[R/AQHAP-4]

Otevrena reining junior

Show Date: 09-03-2022

REINING PATTERN 4



Horses may walk or jog to the center of the arena. Horses must walk or stop prior to starting pattern. Beginning at the center of the arena facing the left wall or fence.

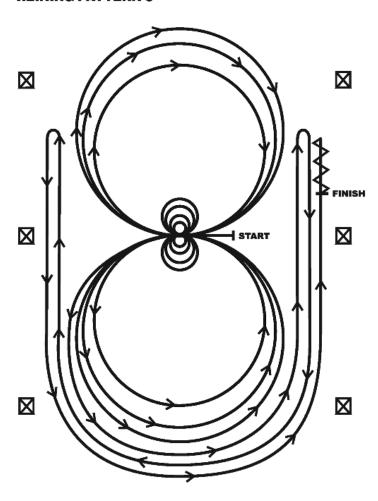
- Beginning on the right lead, complete three circles to the right: the first two large and fast; the third circle small and slow. Stop at the center of the arena. Hesitate.
- 2. Complete four spins to the right. Hesitate.
- Beginning on the left lead, complete three circles to the left: the first two circles large and fast; the third circle small and slow. Stop at the center of the arena. Hesitate.
- 4. Complete four spins to the left. Hesitate.
- 5. Beginning on the right lead, run a large fast circle to the right, change leads at the center of the arena, run a large fast circle to the left, and change leads at the center of the arena. (Figure 8)
- Continue around previous circle to the right. At the top of the circle, run down the middle to the far end of the arena past the end marker and do a right rollback—no hositation.
- Run up the middle to the opposite end of the arena past the end marker and do a left rollback—no hesitation.
- 8. Run past the center marker and do a sliding stop. Back up
- to the center of the arena or at least ten feet (three meters). Hesitate to demonstrate completion of the pattern.

[R/AQHAP-4]

Amater reining

Show Date: 09-03-2022

REINING PATTERN 6



Horses may walk or jog to the center of arena. Horses must walk or stop prior to starting pattern. Beginning at the center of the arena facing the left wall or fence.

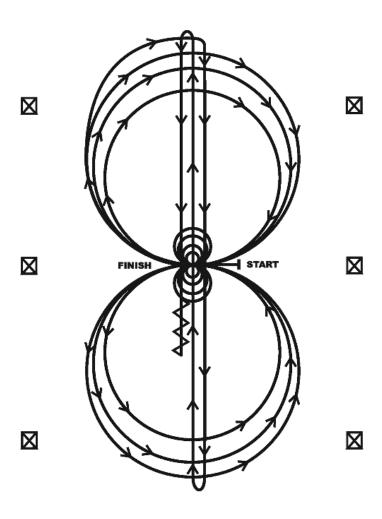
- I. Complete four spins to the right. Hesitate.
- 2. Complete four spins to the left. Hesitate.
- Beginning on the left lead, complete three circles to the left: the first two circles large and fast; the third circle small and slow. Change leads at the center of the arena.
- Complete three circles to the right: the first two circles large and fast; the third circle small and slow. Change leads at the center of the arena.
- 5. Begin a large circle to the left but do not close this circle. Run up the right side of the arena past the center marker and do a right rollback at least twenty feet (six meters) from the wall or fence—no hesitation.
- Continue back around previous circle but do not close this circle. Run up the left side of the arena past the center marker and do a left rollback at least twenty feet (six meters) from the wall or fence—no hesitation.
- 7. Continue back around previous circle but do not close this circle. Run up the right side of the arena past the center marker and do a sliding stop at least twenty feet (six meters) from the wall or fence. Back up at least ten feet (three meters). Hesitate to demonstrate the completion of the pattern.

[R/AQHAP-6]

Otevrena reining senior

Show Date: 09-03-2022

REINING PATTERN 2



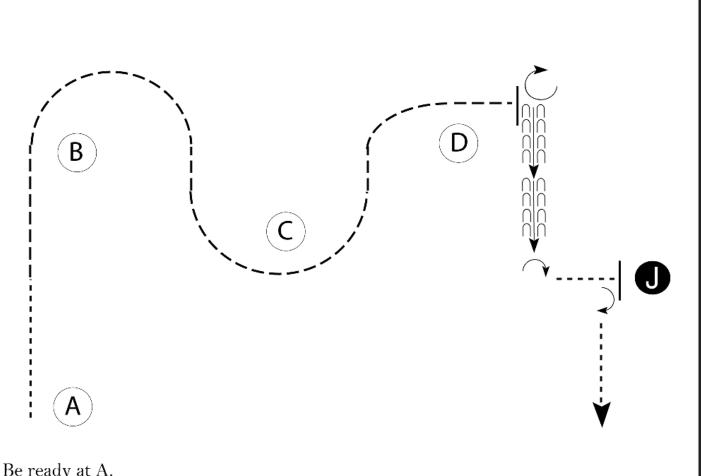
Horses may walk or jog to the center of arena. Horses must walk or stop prior to starting pattern. Beginning at the center of the arena facing the left wall or fence.

- Beginning on the right lead, complete three circles to the right: the first circle small and slow; the next two circles large and fast. Change leads at the center of the arena.
- Complete three circles to the left: the first circle small and slow; the next two circles large and fast. Change leads at the center of the arena.
- Continue around previous circle to the right. At the top of the circle, run
 down the middle to the far end of the arena past the end marker and do a
 right rollback—no hesitation.
- Run up the middle to the opposite end of the arena past the end marker and do a left rollback—no hesitation.
- Run past the center marker and do a sliding stop. Back up to the center of the arena or at least ten feet (three meters). Hesitate.
- 6. Complete four spins to the right. Hesitate.
- Complete four spins to the left. Hesitate to demonstrate the completion of the pattern.

[R/AQHAP-2]

Mladez Showmamship

Show Date: 09-03-2022



Be ready at A.

Ф

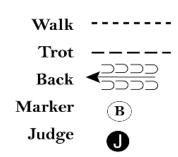
Show

Ф

S

- 1. Walk from A halfway to B.
- 2. Trot around markers B, C and past D.
- 3. Stop. Perform a 270 degree turn.
- 4. Back.
- 5. Perform a 90 degree turn and walk to the judge.
- 6. Stop and set up for inspection.
- 7. When dismissed, perform a 1/4 turn and walk away.

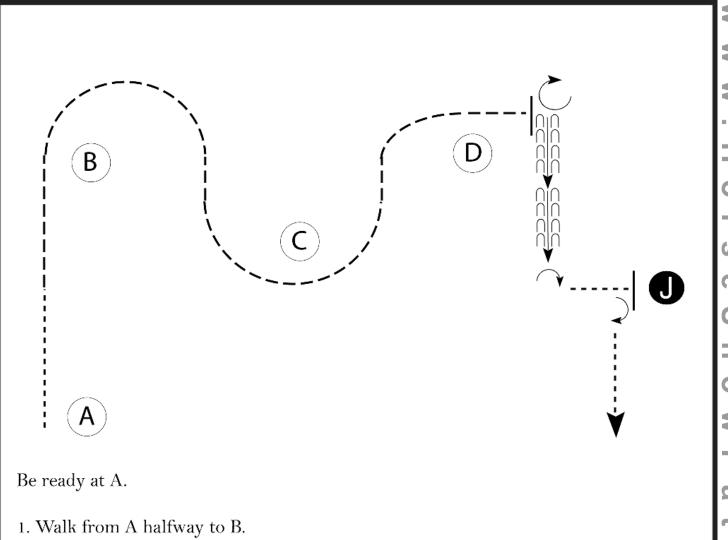
Follow the instructions of your ring steward.



[S/1-74]

Amater showmanship

Show Date: 09-03-2022



- 2. Trot around markers B, C and past D.
- 3. Stop. Perform a 270 degree turn.
- 4. Back.

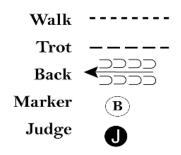
Ф

Show

Se

- 5. Perform a 90 degree turn and walk to the judge.
- 6. Stop and set up for inspection.
- 7. When dismissed, perform a 1/4 turn and walk away.

Follow the instructions of your ring steward.



[S/1-74]

Open Showmanship

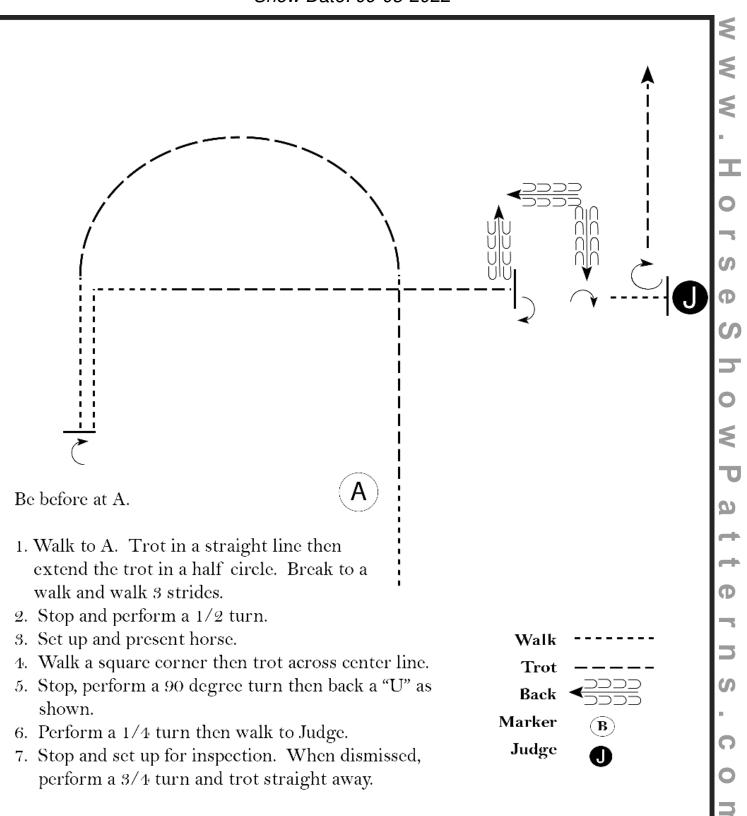
Show Date: 09-03-2022

D

Show

Ð

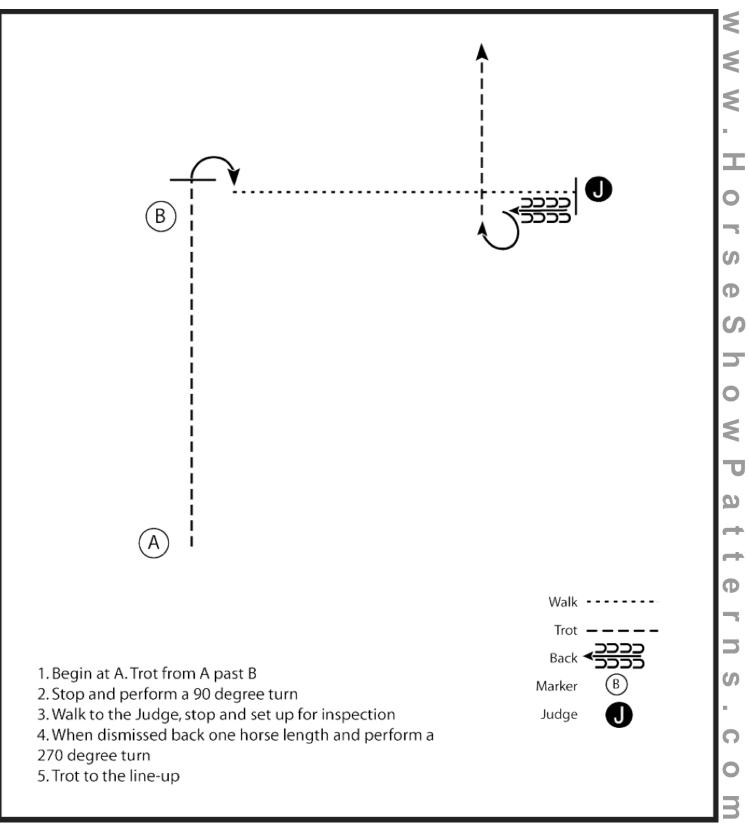
S



[S/2-113]

Pidilidi showmanship

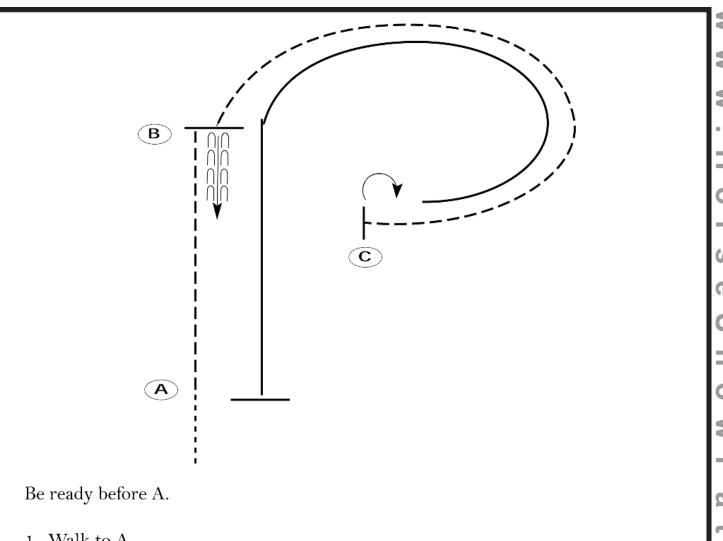
Show Date: 09-03-2022



[S/WT-3]

Mladez Horsemanship

Show Date: 09-03-2022



- 1. Walk to A.
- 2. Jog to B.

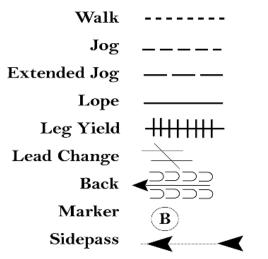
O

Ф

S

- 3. Stop at B and back approximately one horse length.
- 4. Jog to C.
- 5. Stop at C and turn 180 degrees to the right.
- 6. Lope on the left lead past B and to A.
- 7. Stop at A.

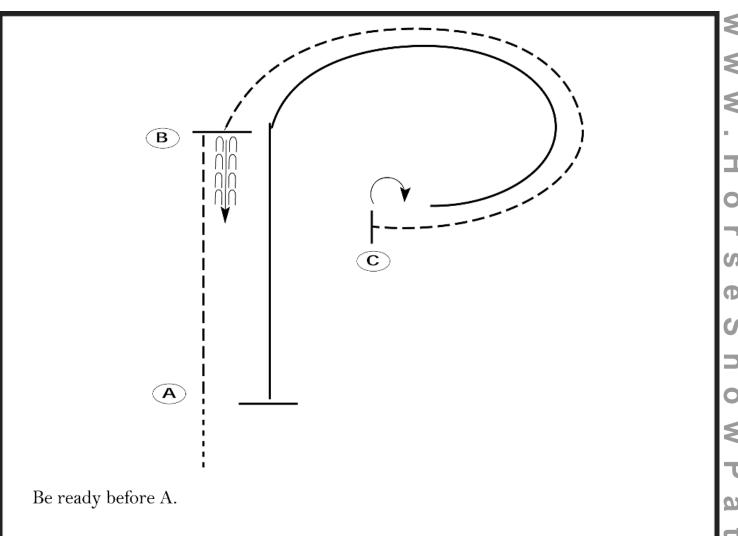
Follow the instructions of your ring steward.



[WH/1-49]

Amater Horsemanship

Show Date: 09-03-2022



- 1. Walk to A.
- 2. Jog to B.

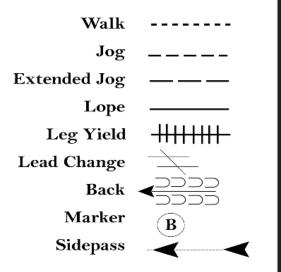
O

Ф

S

- 3. Stop at B and back approximately one horse length.
- 4. Jog to C.
- 5. Stop at C and turn 180 degrees to the right.
- 6. Lope on the left lead past B and to \boldsymbol{A} .
- 7. Stop at A.

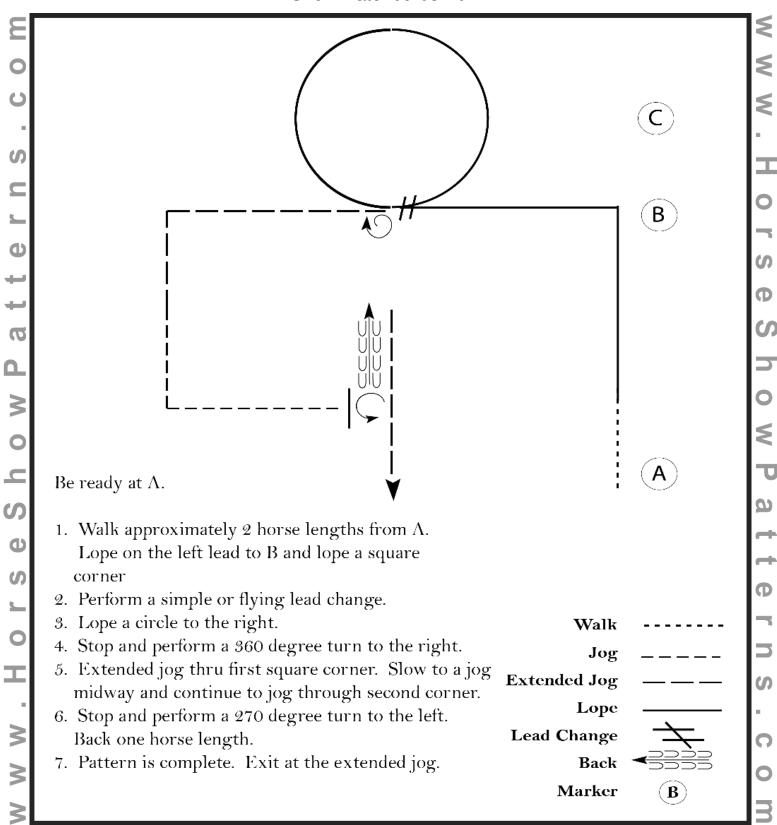
Follow the instructions of your ring steward.



[WH/1-49]

Otevrena Western Horsemanship

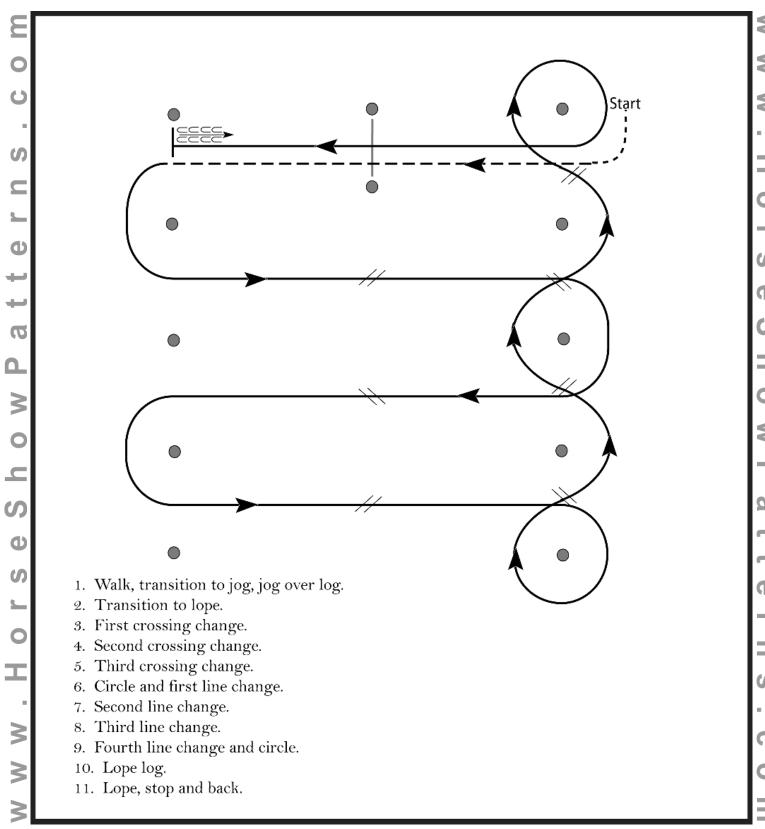
Show Date: 09-03-2022



[WH/2-108]

Otevrena Western Riding

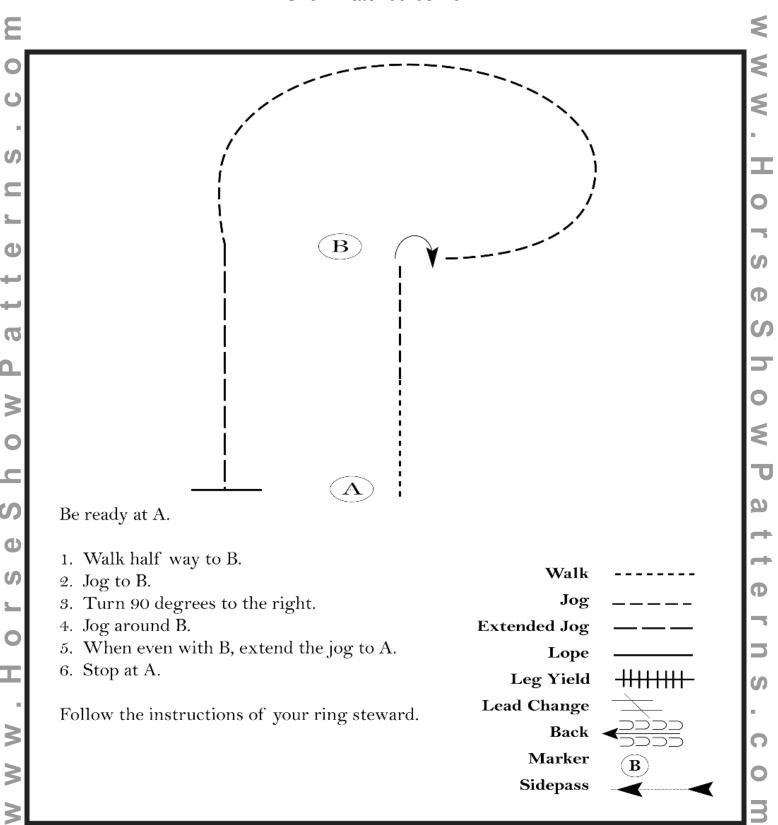
Show Date: 09-03-2022



[WR/OP-2]

Pidilidi horsemanship

Show Date: 09-03-2022



[WH/WT-38]